

# Round Length

# Quarter 2 1 July 2014 to 30 September 2014



## NORTHERN IRELAND BREAST SCREENING PROGRAMME QUARTERLY REPORT ON ROUND LENGTH

## INTRODUCTION

The NHS Breast Screening Programme Publication No. 40 includes round length as an outcome measure as follows:

Objective: To ensure that women are recalled for screening at appropriate intervals

**Criteria:**The percentage of eligible women whose first offered appointment is within 36 months of their previous screen

**Minimum Standard:**> 90%

Target:100%

## Method of Data Collection:

Round length data were derived using a method developed by the West Midlands NHSBSP. The NBSS report measures the weeks between previous screen and date of first offered appointment.

Round Length data are presented as follows:

### For Northern Ireland

• Round length data and graph for the current quarter.

### **Each Screening Service**

- Round length data and graph for a previous period and current quarter.
- Detailed round length data as average values broken down according to the months between previous screen and date of first offered appointment for the most recent quarter.

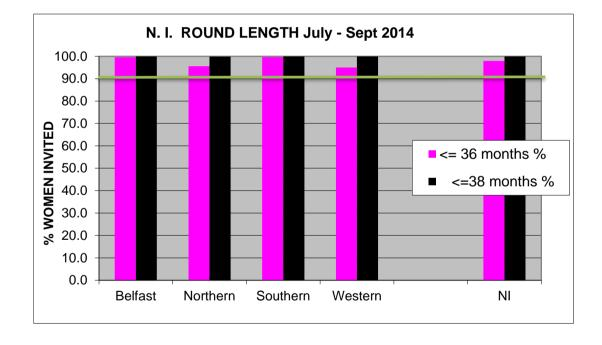
• A cumulative percentage graph showing the percentage of women rescreened according to the time between previous screen and date of first offered appointment, based on average values for the most recent quarter.

NB: A traffic light colour coding system is used, whereby breast screening units meeting the 90% standard are highlighted in green, those not meeting it are in red.

Units that do not achieve the minimum standard within 10% are asked to provide a brief explanation as to why the standard was not achieved, and action required. These reasons are listed in the exception reports at the end of this booklet.

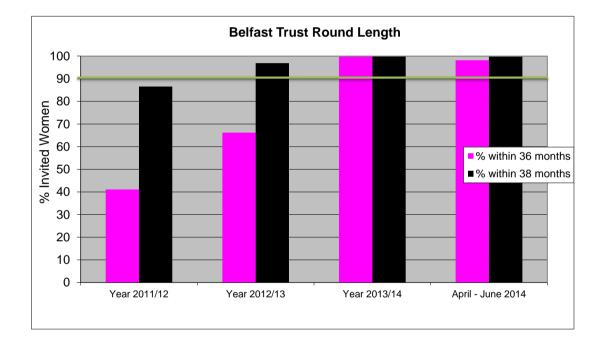
	Total No.	<= 36 months		<=38 months	
Unit	Invited	No	%	No	%
Belfast	6035	6006	100	6029	100
Northern	2813	2688	96	2808	100
Southern	3069	3057	100	3067	100
Western	2967	2818	95	2965	100
NI	14884	14569	98	14869	100

1 July 2014 - 30 September 2014



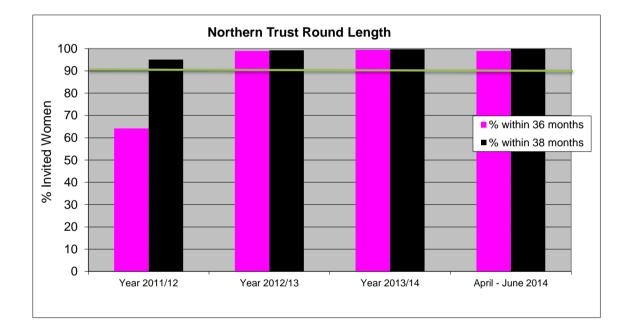
#### **BELFAST TRUST**

Period	Total Invited	No. <= 36 months	% within 36 months	No. <= 38 months	% within 38 months
Year 2011/12	21568	8871	41	18665	87
Year 2012/13	25613	16949	66	24816	97
Year 2013/14	21523	21457	100	21476	100
April - June 2014	3516	3452	98	3505	100
July - Sept 2014	6035	6006	100	6029	100



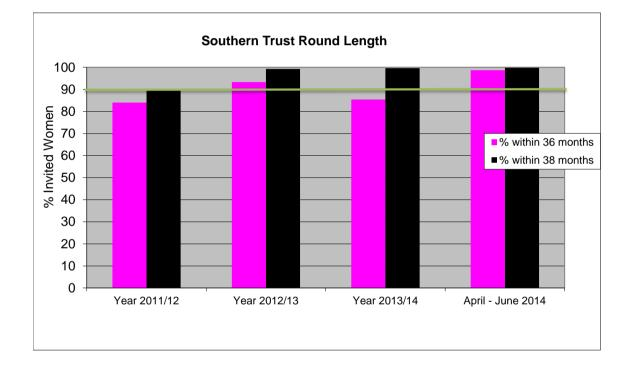
#### NORTHERN TRUST

Period	Total Invited	No. <= 36 months	% within 36 months	No. <= 38 months	% within 38 months
Year 2011/12	10352	6646	64	9841	95
Year 2012/13	11617	11498	99	11527	99
Year 2013/14	11712	11644	99	11669	100
April - June 2014	2652	2623	99	2649	100
July - Sept 2014	2813	2688	96	2808	100



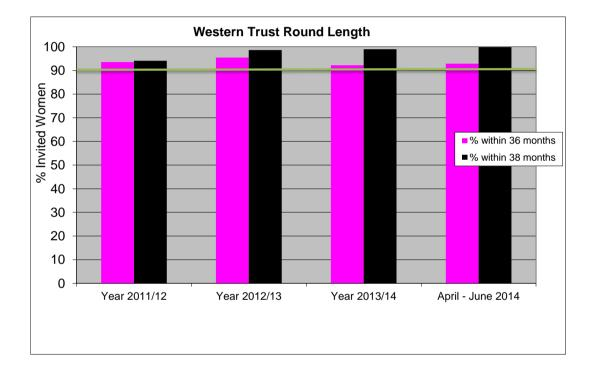
#### SOUTHERN TRUST

Period	Total Invited	No. <= 36 months	% within 36 months	No. <= 38 months	% within 38 months
Year 2011/12	8348	7011	84	7478	90
Year 2012/13	10876	10146	93	10794	99
Year 2013/14	10608	9060	85	10565	100
April - June 2014	3091	3049	99	3084	100
July - Sept 2014	3069	3057	100	3067	100



#### WESTERN TRUST

Period	Total Invited	No. <= 36 months	% within 36 months	No. <= 38 months	% within 38 months
Year 2011/12	12121	11340	94	11400	94
Year 2012/13	11582	11051	95	11420	99
Year 2013/14	8472	7811	92	8385	99
April - June 2014	3493	3243	93	3488	100
July - Sept 2014	2967	2818	95	2965	100



## Exception Report Round Length 1 July 2014 - 30 September 2014

Screening services that did not achieve the minimum standard gave the following reasons.

		Trust Action Plan and Timeframe for Meeting
Unit	Reason	the Standard
Eastern	Standard Achieved	
Northern	Standard Achieved	
Southern	Standard Achieved	
Western	Standard Achieved	